Early Learning SF Monthly Dashboard: June 2019



Total Children Waiting as of June 30th, 2019:

3,434

Of these, waiting children who applied just this month:

355

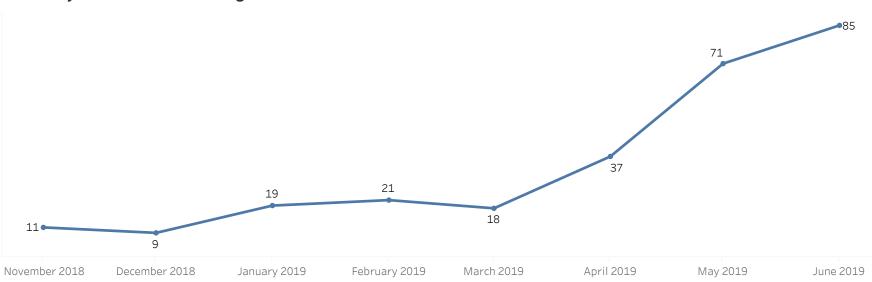
Total open vacancies as of June 30th, 2019:

707

Of these, open vacancies created just this month:

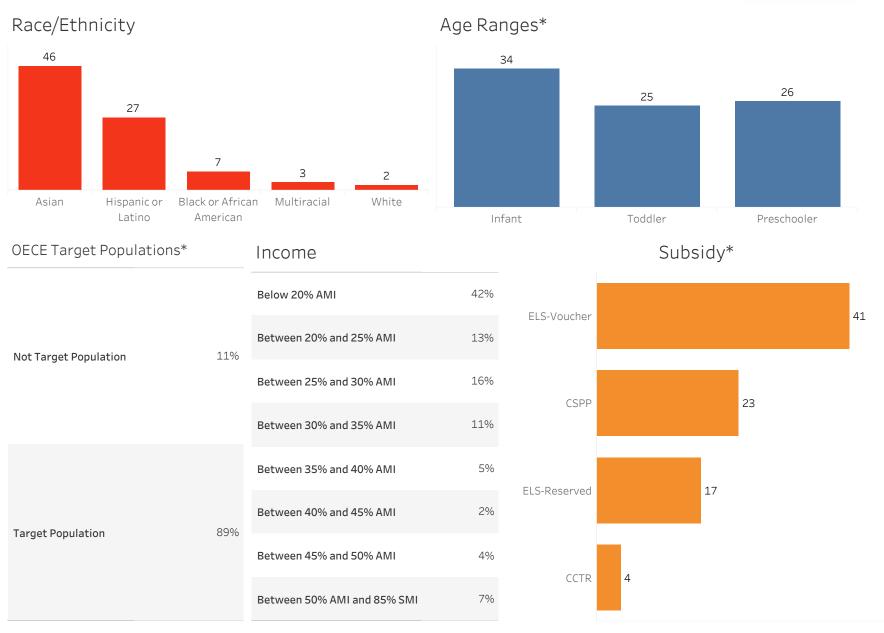
199

Monthly Enrollments through ELSF:



Enrolled through ELSF in June 2019 (N = 85) **Rearry Learningsf**



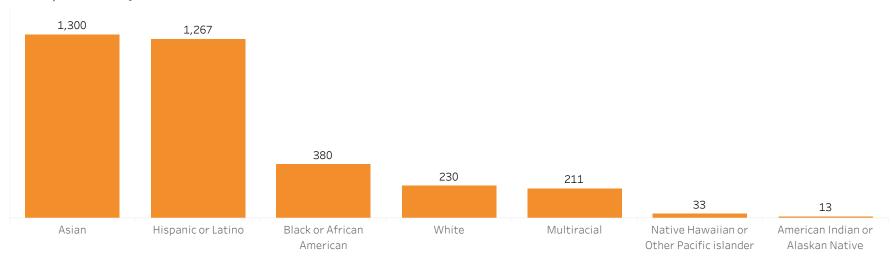


2 • Data as of June 30th, 2019

Children Ages 0 to 12 Still Waiting as of June Rearlylearnings (N = 3,434)





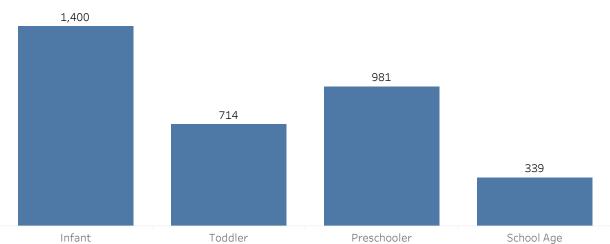


Income Age

Below 20% AMI	40%
Between 20% and 25% AMI	12%
Between 25% and 30% AMI	11%
Between 30% and 35% AMI	9%
Between 35% and 40% AMI	6%
Between 40% and 45% AMI	7%
Between 45% and 50% AMI	5%
Between 50% AMI and 85% SMI	9%
OECE Target Populations	

OECE Target Populations

Not Target Population	17%
Target Population	83%



^{3 •} Data as of June 30th, 2019

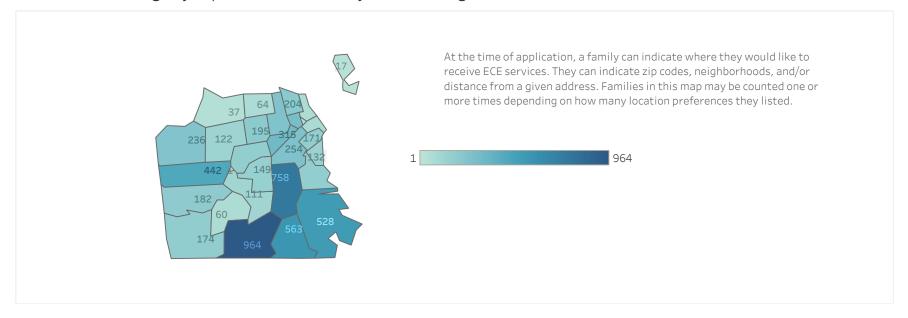
Open Vacancies in SF Zip Codes as of June 2019



Total Open Vacancies in SF Zip Codes as of June 2019:

707

Children Waiting, by Zip Code where they are seeking ECE services, as of June 2019



Appendix



Total Children on ELSF as of June 30, 2019

Waiting	3,434
No Longer Waiting	4,499
Grand Total	7,933

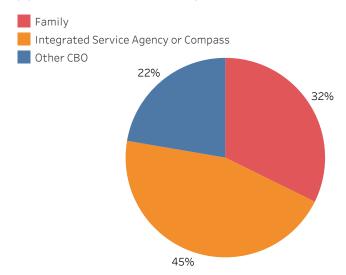
Breakdown of No Longer Waiting

Enrolled	1,936
Inactive	2,563
Grand Total	4,499

Total new applications since launch:

4,260

Applications created by:



Definitions

State Subsidies

CCTR: General Child Care and Development

CCSP: California State Preschool

OECE Age Ranges*

0 - 1.9 years old: Infant

2 - 2.9 years old: Toddler

3 – 5.9 years old: Preschooler

6 years old and over: School Age

*CCTR enrollments abide by California Department of Education age categories

OECE Target Populations

- 1. CPS or AT-risk for Neglect or Abuse
- 2. Homeless
- 3. Special Needs
- 4. Low-income Dual Language Learners
- 5. Low-income Black or African American
- 6. Low-income Hispanic or Latino